

American Honda Finance Corporation



Investor Presentation
June 2021



Caution with Respect to Forward-Looking Statements:

These slides may contain "forward-looking statements" within the meaning of the Private Securities Litigation Reform Act of 1995 that involve a number of risks and uncertainties. Certain such forward-looking statements can be identified by the use of forward-looking terminology such as "believes," "expects," "may," "will," "should," "seeks," "scheduled," or "anticipates" or similar expressions or the negative thereof or other variations thereof or comparable terminology, or by discussions of strategy, plans or intentions. Such forward-looking statements are necessarily dependent on assumptions, data, or methods that may be incorrect or imprecise and that may be incapable of being realized. Factors such as declines in the financial condition or performance of Honda or AHFC or the sales of Honda or Acura products, changes in general business and economic conditions, and fluctuations in interest rates and currency exchange rates, among others, could cause actual results and other matters to differ materially from those in such forward-looking statements.

Use and Definition of Non-GAAP Financial Measure:

This presentation includes the following financial measure defined as a non-GAAP financial measure by the SEC: Income before income taxes excluding valuation adjustments and reclassifications. This measure has limitations as an analytical tool and should not be considered as an alternative to, or more meaningful than, net income as determined in accordance with GAAP or as an indicator of our liquidity. Our presentation of this non-GAAP financial measure should also not be construed as an inference that our results will be unaffected by unusual or non-recurring items. Our computations of this non-GAAP financial measure may not be comparable to other similarly titled measures of other companies.

We define income before income taxes excluding valuation adjustments and reclassifications as income before income taxes excluding realized (gains)/losses on derivatives and foreign currency denominated debt, (gain)/loss on derivative instruments, and (gain)/loss on foreign currency revaluation of debt. Management believes income before income taxes excluding valuation adjustments and reclassifications is useful because it allows management to evaluate our operating performance and compare the results of our operations from period to period and against our peers without regard to fluctuations in performance resulting from currency related charges and interest rate swaps.

A reconciliation of our net income as determined in accordance with GAAP to income before taxes excluding valuation adjustments and reclassifications is provided in Appendix A to these slides.

Accounting Standards:

Honda Motor Co., Ltd.

Financial information is prepared in conformity with International Financial Reporting Standards (IFRS), as issued by the International Accounting Standards Board (IASB).

American Honda Finance Corp.

Financial information is prepared in conformity with U.S. generally accepted accounting principles.

This information is presented as of June 22, 2021 and does not purport to be accurate as of any other date. We undertake no obligation to update this information.

This presentation does not constitute an offer to sell or a solicitation of an offer to purchase any securities. Any offer or sale of securities will be made only by means of an offering memorandum and related documents.

Foreign Currency Translation:

The financial data in these slides is presented on a consolidated basis unless otherwise noted. Upon consolidation, the assets and liabilities are translated at year-end exchange rates, and the revenues and expenses are translated at the average rates of exchange during the respective years. Foreign currency denominated debt is translated at year-end exchange rates, and the foreign currency transaction gains and losses are recognized through earnings.





Financial Services



Financial Services

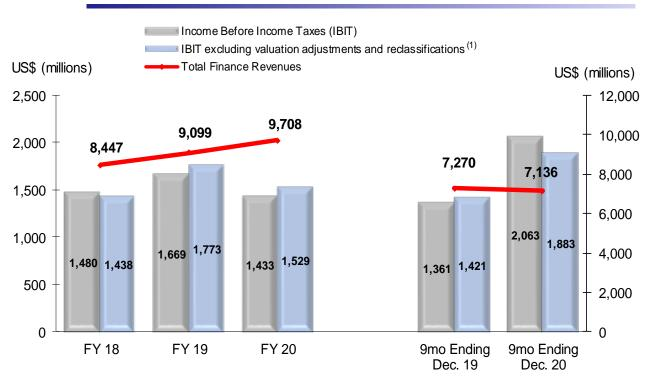








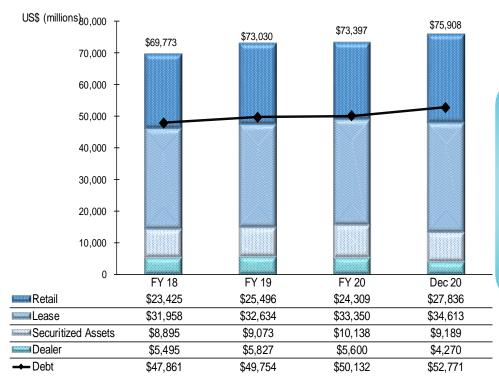
AHFC Net Income



(1) For a reconciliation of IBIT excluding valuation adjustments and reclassifications see Appendix A



AHFC Portfolio Mix



As of Dec 31, 2020:

Retail Loans:

includes ABS assets, approx.48% of outstanding receivables

Leases:

includes ABS assets, approx. 46% of outstanding receivables

Securitized Assets:

are Retail Loans (AHFC & HCFI) and Leases (HCFI)

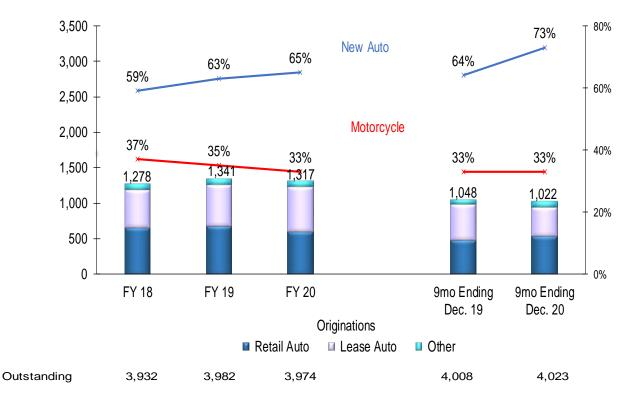
Dealer Loans:

Flooring 29% of the Honda/Acura Auto dealers

Flooring 97% of the Honda/Acura Motorcycle dealers



AHFC CFS Originations, Penetration & Outstanding





AHFC Performance Data

our focus is on prime customers	Fiscal Year Ending			9 mo E	9 mo Ending	
brime customo.	FY 18	FY 19	FY 20	Dec 19	Dec 20	
Delinquency (60 or more days) ^{(1),(3)}	0.17%	0.26%	0.23%	0.32%	0.29%	
Allowance for Credit Losses ^{(1),(3),(5)}	0.46%	0.49%	0.92%	0.49%	0.87%	
Charge-Offs (Net of Recoveries) (2),(3),(4)	0.44%	0.47%	0.57%	0.56%	0.30%	

- Percentages of the three months ended June 30, 2018 and 2019 have been annualized
- Adopted ASU 2016-13 on April 1, 2020

Percentages based on ending receivable balances for respective periods.

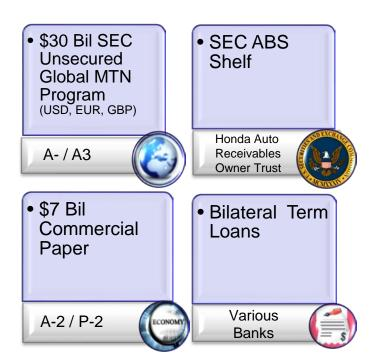
Percentages based on average receivable balances for respective periods.

Ending and average receivable balances exclude the allowance for credit losses, write-down of lease residual values, unearned subvention income related to our incentive financing programs and deferred origination costs. Average receivable balances are calculated based on the average of each month's ending receivables balance for that fiscal period.



AHFC Funding Programs

(US Operations Only)





AHFC Available Liquidity

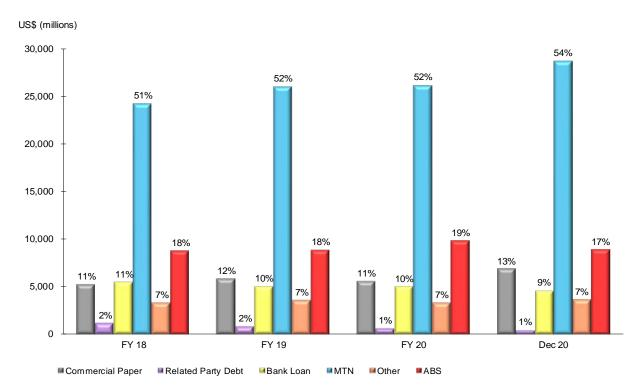
(US Operations Only)



Intercompany LoansCash Reserves



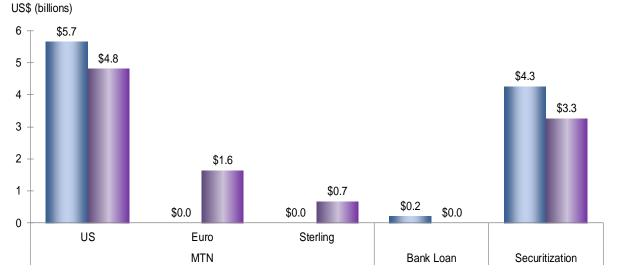
AHFC Funding Flexibility



HONDA The Power of Dreams

FYTD Debt Issuance

(US Operations Only)



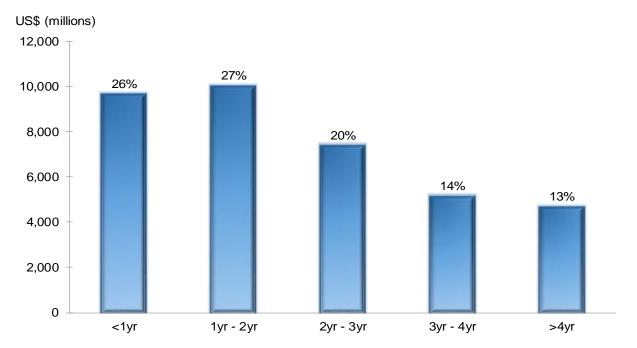
■ 9 Mo Ending Dec. 19 ■ 9 Mo Ending Dec. 20

Excludes Commercial Paper and Related Party Debt Securitization excludes retained notes and retained portion of notes for risk retention



Unsecured Term Debt Maturity Profile

As of December 2020



Excludes Commercial Paper and Related Party Debt Does not include unamortized discounts and fees Foreign debt based on exchange rates as of Dec. 31, 2020







Appendix A

The table set forth below reconciles net income, calculated and presented in accordance with U.S. generally accepted accounting principles, to income before income taxes excluding valuation adjustments and reclassifications:

	US\$ (Millions)						
	Fiscal Years ended March 31,_			9 Mo. Ended			
	2018	2019	2020	Dec 19	Dec 20		
Net income	\$ 4,109	\$ 1,241	\$1,009	\$ 982	\$ 1,548		
Add:							
Income tax expense	(2,629)	428	424	379	515		
Realized (gains)/losses on							
derivatives and foreign currency							
denominated debt	14	2	(102)	(68)	(223)		
(Gain)/Loss on derivative instruments	(550)	509	305	129	(584)		
(Gain)/Loss on foreign currency	. ,				, ,		
revaluation of debt	494	(407)	(107)	(1)	627		
Income before income taxes excluding							
valuation adjustments and							
reclassification	\$ 1,438	\$ 1,773	\$1,529	\$ 1,421	\$ 1,883		